



# "Bringing Innovation to Construction"



This versatile unit is setting the global standard in self erecting tower cranes. Some of the key features are:

- Jib 147' 8", clearance under hook 91' 10"
- Capacity at inner limit 11,025 lbs
- Capacity at outer limit is 2,425 lbs
- Power lift offers up to 20% more capacity when needed Galvanized structure
- Can be luffed at 10° or 30°
- No concrete base is required
  Radio remote control
- Footprint is only 13' 9" x 13' 9" Full set up in less than one day
- Site or generator powered

- Telescoping tower

Full details can be found at our website or by calling our toll free number. Dealer inquires welcome

# **Koenig Cranes North America**

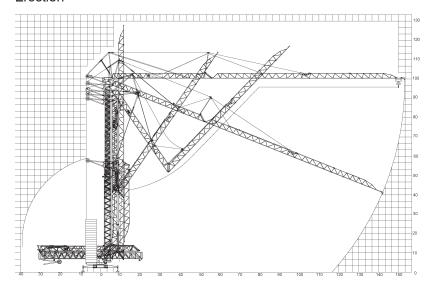
2190 A-Carpenter Street P.O. Box 2304, Abbotsford BC Canada V2T 4X2

Tel 604-852-2192 604-852-4421 Fax

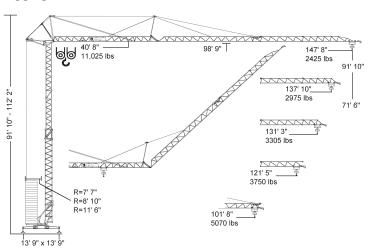
info@koenigcranes.com

# **K45T Technical Data**

# Erection



# Rigging



# Radius and Capacity

Radius Max Capacity		ft x lbs													
ft	0°	Т	ft	66	72	79	85	92	98	102	112	121	131	138	148
148	Á	2.8	76	5512	5512	5247	4784	4387	4056	3902	3505	3197	2910	2756	2535
138	Á	2.8	83	5512	5512	5512	5335	4916	4541	4365	3946	3571	3263	3085	
131	Á	2.8	86	5512	5512	5512	5512	5137	4740	4564	4123	3748	3415		
121	9	2.8	89	5512	5512	5512	5512	5291	4894	4718	4255	3858			
101	9	2.8	96	5512	5512	5512	5512	5512	5379	5181					
30°	è	Radius	(ft)	58	63	69	74	80	86	89	97	106	114	120	129
30°	Á	Hook H	Height (ft)	121	125	128	131	135	138	139	144	149	154	157	162

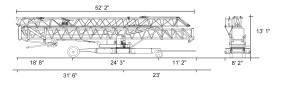
Radius		Max Capacity		ft x lbs											
ft	0°	Т	ft	43	52	62	72	82	92	102	112	121	131	138	148
440	é	2.8	73	5512	5512	5512	5512	4894	4277	3792	3395	3086	2800	2646	2425
148	PP PP	5.5	41	10604	8267	6746	5688	4894	4277	3792	3395	3086	2800	2646	2425
138	Á	2.8	80	5512	5512	5512	5512	5489	4806	4255	3836	3461	3153	2975	
	PP PP	5.5	45	11023	9215	7540	6349	5489	4806	4255	3836	3461	3153	2975	
131	è	2.8	83	5512	5512	5512	5512	5512	5026	4453	4012	3638	3305		
131	APP.	5.5	46	11023	9634	7870	6636	5732	5026	4453	4012	3638	3305		
121	Á	2.8	86	5512	5512	5512	5512	5512	5181	4608	4145	3750			
121	99	5.5	48	11023	9943	8135	6856	5908	5181	4608	4145	3750			
101	Á	2.8	93	5512	5512	5512	5512	5512	5512	5070					
101	99	5.5	52	11023	10891	8907	7518	6504	5710	5070					

All specifications subject to change

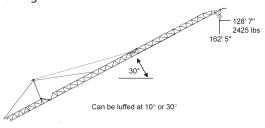
#### Weight

Dead weight approx.		18.2 T	Transport weight approx.	20.8 T
	R=7' 7"	43.7 T		
Counterweight	R=8' 10"	38.8 T		
	R=11'6"	34 T		

# Transportation by Road



# Luffing



#### Reactions

	In service	Out of service
Reactions	32 T	28.1 T

# Speeds

	Step	ft/min.	Ibs	kW
امالہ ا	1	19 - 10	5512 - 11023	3.75
<b> </b>	2	85 - 43	5512 - 11023	15
0 + 0	3	171 - 85	2975 - 5950	17
← "ਦੂ →		0 - 197		3.0
65		U/min.		
	0-0,8	sl./min.		2 x 3.0
77		tr./min.		
<b>▲</b> Cross section of c	able up to	Operation voltage	Frequency	Power requireme

23,7 kVA (26 KW)