400 SERIES

TELESCOPIC BOOM LIFTS



Performance

40 ft 4 in.	12.3 m
46 ft	14.02 m
34 ft 7 in.	10.54 m
41 ft.	12.49 m
360 Degrees Continuous	
'	454 kg
300.0	227 kg
	340 kg
180 Degrees Hydraulic	
- 6	
0.10	1.83 m
22 sec.	
,	5,738 kg
,	7,189 kg
•	4.06 kg/cm ²
4.5 mph	7.2 km/h
45%	
	5.0 m
b TT / IN.	2.0 m
	46 ft 34 ft 7 in. 41 ft.

Standard Specifications

Power Source

Dual Fuel Engine GM Vortec 3000 MPFI	82 hp	61 kW
Diesel Engine Deutz D2.9L4 Tier 4 Final	48.8 hp	36.4 kW
Fuel Tank Capacity	26 gal.	98.5 L

Hydraulic Reservoir

•	Hydraulic Reservoir	42 gal.	159 L
•	Auxiliary Power	12V DC	

Tiro

lires	
• Standard	12 x 16.5 Pneumatic Lug Tread Tires
 Optional 	14 x 17.5 Pneumatic Lug Tread Tires
	14 x 17.5 Foam-Filled Tires
	12 x 16.5 Foam-Filled Tires

High Flotation Sand/Turf Tires (4WD Only)



Standard Features

- 180 Degree Hydraulic Platform Rotator
- Platform Console Machine Status Light Panel*
- 110V-AC Receptacle in the Platform
- 5 Degree Tilt Alarm/Indicator Light
- 12 x 16.5 Rim Protector Lug Tread Tires
- Swing Out Engine Tray
- 12V-DC Auxiliary Power

- Hourmeter
- Proportional Controls
- Control ADE® System
- Lifting/Tie Down Lugs
- Horn
- Oscillating Axle
- Motion Alarm
- · Glow Plugs (Deisel Engines)

Accessories & Options

- 750 lb (340 kg) Unrestricted Capacity with 1,000 lb (450 kg) Restricted Capacity (400S Only)
- Inward Self-Closing Swinging Gate
- 36 x 72 in. (0.91 x 1.83 m) Platform
- 1/2 in. Air Line to Platform
- Soft Touch System
- 2500W Generator
- Tow Package (2WD Only)
- Flashing Amber Beacon
- 43.5 lb (19.73 kg) Propane Tank
- Cold Weather Kit
- Hostile Environment Kit
- Arctic Package
- Light Package

- Platform Worklights
- Special Hydraulic Oils (Consult Factory)
- Catalytic Muffler
- · Operator Tool Tray
- Accessory Packages
 - SkyPower® Package
 - SkyWelder® Package
 - SkyCutter® Package
 - SkyGlazier® Package (400S only)
 - Nite Bright® Package
 - SkyAir® Package (requires SkyPower)
 - SkyCutter and SkyAir Package
 - SkyWelder/SkyCutter/SkyAir Combination (requires SkyPower)
 - PipeRack

Note: Some options may increase lead time, and some option combinations may not be available.

^{*}Provides indicator lights at platform control console for system distress, low fuel, 5 degree tilt light, and foot switch status.

400 SERIES

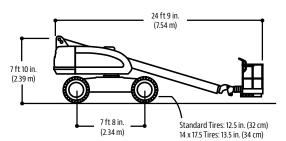
TELESCOPIC BOOM LIFTS

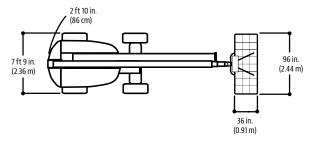


Dimensions

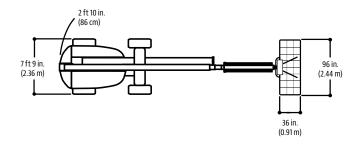
All dimensions are approximate.

400S



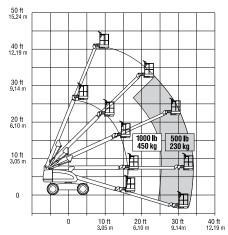


7ft 8 in. (2.34 m) Standard Tires: 12.5 in. (32 cm) 14 x 175 Tires: 13.5 in. (34 cm)

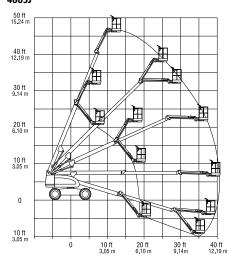


Reach Diagrams





460SJ



The JLG "1 & 5" Warranty

JLG Industries, Inc. backs its products with its exclusive "1 & 5" Warranty. We provide coverage on all products for one (1) full year, and cover all specified major structural components for five (5) years. Due to continuous product improvements, we reserve the right to make specification and/or equipment changes without prior notification. This machine meets or exceeds applicable OSHA Regulations in 29 CFR 1910.67, 29 CFR 1926.453, ANSI A92.5-2006, and CSA Standard CAN3-B354.2-M82, as originally manufactured for intended applications.

Part No.: 3131026 R031408 Printed in USA



JLG Industries, Inc.

1 JLG Drive McConnellsburg, PA 17233-9533 Telephone 717-485-5161 Toll-free in US 877-JLG-LIFT Fax 717-485-6417

www.jlg.com

An Oshkosh Corporation Company