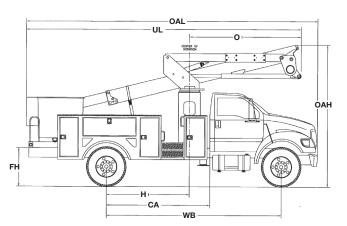


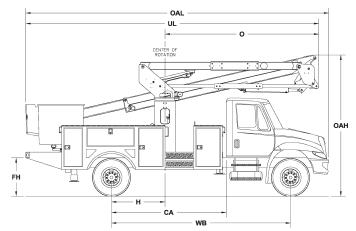
## **TL SERIES** Hi-Ranger Telescopic Material Handling Aerial Device

# **AERIAL DEVICES**

Terex<sup>®</sup> Hi-Ranger Aerial Devices are known throughout the industry. They come with a long history featuring quality and innovative design.



TL37 - TL50



TL55 - TL60

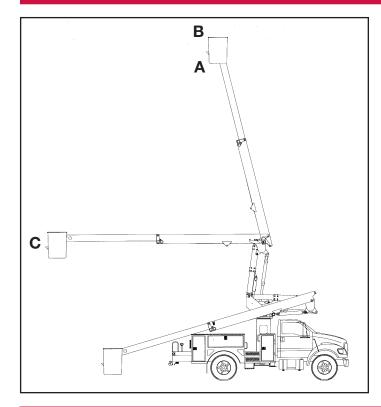
Measurements	TL37		TL41		TL45		TL50		TL55		TL60	
	TL37P	TL37M	TL41P	TL41M	TL45P	TL45M	TL50P	TL50M	TL55P	TL55M	TL60P	TL60M
Frame Height (FH)	32 in. (81.3 cm)		32 in. (81.3 cm)		40 in. (101.6 cm)		<b>40 in.</b> (101.6 cm)		<b>40 in.</b> (101.6 cm)		<b>40 in.</b> (101.6 cm)	
Offset (0)	72.5 in. (184.2 cm)		84.5 in. (214.6 cm)		114.6 in. (291.1 cm)		114.6 in. (291.1 cm)		161 in. (408.9 cm)		200 in. (508 cm)	
Overall Height (OAH)	10' 7" (3.2 m)		10' 7" (3.2 m)		11' 3" (3.4 m)		11'3" (3.4 m)		11' 3" (3.4 m)		11'3" (3.4 m)	
Overall Length (OAL)	23' 5" (7.1 m)	23' 1" (7.0 m)	23' 8" (7.2 m)	23' 4" (7.1 m)	20' 5" (6.2 m)	20' 9" (6.3 m)	25' 4" (7.7 m)	24' 10" (7.6 m)	26' 5" (8.1 m)	25' 11" <sub>(7.6 m)</sub>	27' 3" (8.3 m)	26' 9" (8.2 m)
Unit Length (UL)	17' (5.4	9" # m)		' 0" <sup>8 m)</sup>		' O" <sup>8 m)</sup>		10" 3 m)	25' 6" (8.1 m)	25' 0" (7.6 m)	27' 3" (8.3 m)	26' 9" (8.2 m)
Center of Rotation (H)	62.5 in. (158.8 cm)		62.5 in. (158.8 cm)		62.5 in. (158.8 cm)		82.25 in. (208.9 cm)		56 in. (142.2 cm)		37 in. (94 cm)	
Cab to Axle (CA)	84 in. (213.4 cm)		84 in. (213.4 cm) **See PD 30		84 in. (213.4 cm)		102 in. (259.1 cm)		120 in. (304.8 cm)		120 in. (304.8 cm)	
Wheel Base (WB)	158 in. (401.3 cm)		158 in. (401.3 cm) **See PD 30		158 in. 162 (401.3 cm)		176 in. (447.0 cm)		187 in. (475 cm)		187 in. (475 cm)	
Front Axle (GAWR)	6,500 lb. (2,948 kg)	6,500 lb. (2,948 kg)	7,000 lb. (3,175 kg)	8,000 lb. (3,628.7 kg)	10,000 lb. (4,536 kg)	10,000 lb. (4,536 kg)	10,000 lb. (4,536 kg)	12,000 lb. (5,443 kg)		00 lb. <sup>50 kg)</sup>	14,00 (6,35	00 lb.
Rear Axle (GAWR)	13,500 lb. (6,124 kg)	13,500 lb. (6,124 kg)	13,500 lb. (6,124 kg)	13,000 lb. (5,896.7 kg)	15,500 lb. (7,081 kg)	17,000 lb. (7,711 kg)	15,500 lb. (7,081 kg)	17,000 lb. (7,711 kg)		00 lb. <sup>13 kg)</sup>	19,00 (8,61	00 lb. 3 kg)
Gross Vehicle Weight Rating (GVWR)	17,500 lb. (7,938 kg)	19,500 lb. (8,845 kg)	19,500 lb. (8,845 kg)	21,000 lb. (9,525.4 kg)	25,500 lb. (11,567 kg)	25,500 lb. (11,567 kg)	25,500 lb. (11,567 kg)	29,000 lb. (13,154 kg)		00 lb. 969 kg)	33,00 (14,90	00 lb. <sup>69 kg)</sup>
Recommended Weight For Stability	15,000 lb. (7,081 kg)		16,250 lb. (7,371 kg)		20,000 lb. (9,072 kg)		21,000 lb. (9,525.4 kg)		21,500 lb. (9,752 kg)		23,000 lb. (10,433 kg)	
Frame Section Modulus	10.5 in <sup>3</sup>		10.5 in <sup>3</sup>		15.9 in <sup>3</sup> / 17.2 in <sup>3</sup>		15.9 in <sup>3</sup> / 17.2 in <sup>3</sup>		15.9 in <sup>3</sup> / 17.2 in <sup>3</sup>		15.9 in <sup>3</sup> / 17.2 in <sup>3</sup>	
Frame Yield Strength	36,000 psi		36,000 psi		110,000 psi / 50,000 psi		110,000 psi / 50,000 psi		110,000 psi / 50,000 psi		110,000 psi / 50,000 psi	
Frame RBM	378,000 in-lbs		378,000 in-lbs		900,000 in-lbs		900,000 in-lbs		900,000 in-lbs		900,000 in-lbs	



500 Oakwood Drive PO BOX 1150 Watertown, SD 57201-6150 USA Phone: (605) 882-4000 Facsimile: (605) 882-1842 www.terexutilities.com

E-mail: utilities.sales@terex.com

#### **TL SERIES** Hi-Ranger Telescopic Material Handling Aerial Device



## STANDARD EQUIPMENT

- Hydraulic Platform Leveling
- Full Pressure Controls On Side Of Platform
- Control-Plus "3-D" Single Stick
- Open Center Hydraulic System
- Category "C" Rating Per ANSI A92.2
- Steel Main Boom
- Fiberglass Second Section Boom
- Fiberglass Lift Boom Insert
- Lower Controls Above Rotation
- Safety Harness With Lanyard
- Continuous Rotation
- Lower Controls Override Upper Controls
- 20 Gallon Hydraulic Tank Integral With Pedestal
- Boom Interlock When Outriggers Are Required
- Platform to Ground Access in Any Lower Boom Position

C	APACIT	IES & D	IMENSI	ONAL D	ATA	
	TL37	TL41	TL45	TL50	TL55	TL60
Bottom of Platform Height (A)	38.0 ft. (11.6 m)	42.0 ft. (12.8 m)	44.8 ft. (13.6 m)	49.5 ft. (15.1 m)	55.1 ft. (16.8 m)	60.1 ft. (18.3 m)
Working Height (B)	43.0 ft. (13.1 m)	47.0 ft. (14.3 m)	49.8 ft. (15.2 m)	54.5 ft. (16.6 m)	60.1 ft. (18.3 m)	65.1 ft. (19.8 m)
Horizontal Reach at 87°(C)	28.6 ft. (8.7 m)	31.1 ft. (9.5 m)	31.1 ft. <i>(</i> 9.5 <i>m</i> )	36.0 ft. (11.0 m)	N/A	N/A
Horizontal Reach at 82°	28.3 ft. (8.6 m)	30.8 ft. <i>(9.4 m)</i>	30.4 ft. <i>(</i> 9.3 m)	35.1 ft. (10.7 m)	N/A	N/A
Horizontal Reach at 93°	29.6 ft. <i>(</i> 9.0 m)	32.2 ft. (9.8 m)	32.3 ft. (9.9 m)	37.0 ft. <i>(11.2 m)</i>	38.3 ft. (11.7 m)	40.1 ft. (12.2 m)
Lower Boom Articulation	0 to 87°	0 to 87°	0 to 87°	0 to 87°	-35 to 85°	-35 to 85°
Upper Boom Travel	-40 to 76°	-40 to 76°	-40 to 76°	-40 to 76°	-20 to 85°	-20 to 85°
Upper Boom Extension	100 in. (254 cm)	116 in. <i>(</i> 295 <i>cm</i> )	116 in. (295 <i>cm</i> )	145 in. (368.3 <i>cm</i> )	140 in. (355.6 cm)	140 in. (355.6 cm)
Platform Capacity	400 lbs. (182.5 kg)	400 lbs. (182.5 kg)	400 lbs. (182.5 kg)	600 lbs. (272.2 kg)	600 lbs. (272.2 cm)	600 lbs. (272.2 cm)

The above TL37-TL50 data is based on a 40" frame height and 58" pedestal.

#### **OPTIONAL EQUIPMENT**

- 24 x 48 x 42 Inch Platform (Provides Up To 600 lbs. Capacity, End Mount) (Provides Up To 700 lbs. Capacity, Side Mount)
- Optional 82° of Lower Boom Articulation on TL37-TL50
- Optional 93° of Lower Boom Articulation on TL37-TL50
- Platform Liners

- Vinyl Platform Covers
- Boom/Boom Stow Interlock
- Hydraulic Platform Rotator
- Hydraulic Jib Extension Under Load
- Torsion Bars
- Hydraulic Tool Outlets
- 12 Volt Auxiliary Let Down Or Auxiliary Power

- HyPower<sup>™</sup> Hybrid System by Terex<sup>®</sup>
- A-Frame Outriggers
- Hydraulic Lift 10 ft. Transverse
- Boom Overstow Protection
- Hydraulic Articulating Jib And Winch (1000 lbs.)

Effective Date: March 1, 2007. Product specifications and prices are subject to change without notice or obligation. The photographs and/or drawings in this document are for illustrative purposes only. Refer to the appropriate Operator's Manual for instructions on the proper use of this equipment. Failure to follow the appropriate Operator's Manual when using our equipment or to otherwise act irresponsibly may result in serious injury or death. The only warranty applicable to our equipment is the standard written warranty applicable to the particular product and sale and Terex makes no other warranty, express or implied. Products and services listed may be trademarks, service marks or trade-names of Terex Corporation and/or its subsidiaries in the USA and other countries. Copyright 2007 Terex Comporation.