Specifications						
Number of Extensions	1-Hydraulic	2-Hydraulic	3-Hydraulic	4-Hydraulic		
Crane Rating*	46,300 ft-lb (6.4 tm)					
Max. Horizontal Reach	17' 10" (5.44 m)	23'4 " (7.10 m)	28' 8" (8.74 m)	34' 1" (10.40 m)		
Max Vertical Reach Hydraulic	27' 7" (8.40 m)	32' 10" (10.0 m)	38' 1" (11.6 m)	43' 4" (13.2 m)		
Max. Capacity	5,800 lb (2,630 kg)	5,650 lb (2,565 kg)	5,430 lb (2,465 kg)	5,270 lb (2,390 kg)		
Max Capacity @ Max Reach	2,670 lb (1,210 kg)	1,930 lb (875 kg)	1,430 lb (650 kg)	1,080 lb (490 kg)		
Crane Weight**	1,984 lb (900 kg)	2,139 lb (970 kg)	2,271 lb (1030 kg)	2,381 lb (1080 kg)		

*Crane rating (ft-lb) is the rated load (lb) x the respective distance (ft) from centerline of rotation with all extensions retracted and the inner and outer booms in a horizontal position, per ANSI B30.22.

**Crane weight does not include outrigger

Specifications				
Outrigger Foot Diameter	5.91" (150 mm)			
Crane Storage Height	77" (1,950 mm)			
Mounting Space***	23.62" (600 mm)			
Rotational Torque	9,853 ft-lb (1336 daNm)			
Rotation	400°			
Oil Reserve Capacity	9.2 gal (35 L)			
*** All second shall be a shall be a shall be a second shall be second shall be seco	and and some bases for a data shares a			

Optimum Pump Capacity	5.3 gpm (20 L/min)			
System Pressure	3,630 psi (250 bar)			
Outrigger Extension Span				
Standard (manual out, hydraulic down)	10' 10" (3.30 m)			

***Allow an additional 10" between the cab and crane base for swing clearance.

Minimum Chassis Specifications				
Gross Vehicle Weight Rating (GVWR)	22,040 lb			
Resistance to Bending Moment (RBM)	361,965 in-lb			

Notes

A. Weight distribution calculations are required to determine final axle loading. The use of service bodies, diesel engines, or longer wheelbase, can increase the minimum chassis requirements. Please contact Auto Crane for details.

B. GAWR (Gross Axle Weight Rating) is the total weight of the vehicle including the (chassis, driveline, occupants, cargo, etc.) that is allowed by the manufacturer requirements, for the vehicle to go down the road safely. This is a critical factor in purchasing a truck for the crane application. All chassis and crane applications must be tested by engineering and the final assembler to ensure stability per ANSI B30.22.

System Characteristics

Rotation System

Our Articulating Cranes utilize a rack and pinion rotation system which provides high torque for demanding applications. The column turns on bushings made of an advanced composite material for long service life. The rotation cylinders are protected by a load holding valve and flow controls to ensure safe and precise operation.

Cylinder Holding Valves

Flanged load holding valves on hydraulic cylinders provide smooth load control and load holding. In the event of a hose failure, they lock the cylinder in place to prevent uncontrolled crane movement or falling loads.

Hydraulic Overload System

Providing the Hydraulic Overload protection are main relief and port relief valves, as well as counterbalance valves.

Hydraulic System

The hydraulic system is open-center as standard. Included on the crane is a hydraulic oil reservoir, return line filter, high-pressure filter(1), and control valve with dual-side controls(2). An optional closed-center valve is available on request.

Exceptions

(1) Cranes with manual controls do not have high pressure filter

(2) Cranes with radio controls do not have dual-side controls

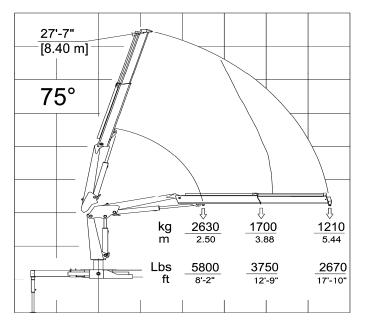


4707 N. Mingo Road Tulsa, OK 74117 918-836-0463 www.autocrane.com

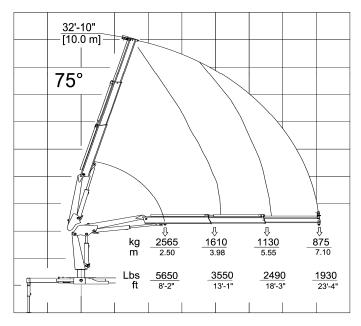
AC6-46 Articulating Crane

Capacity Charts

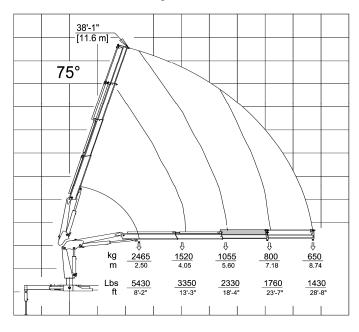
AC6-46 1 Hydraulic Extension



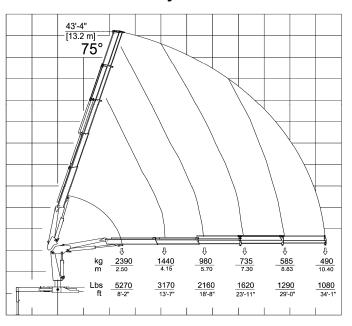
AC6-46 2 Hydraulic Extensions



AC6-46 3 Hydraulic Extension



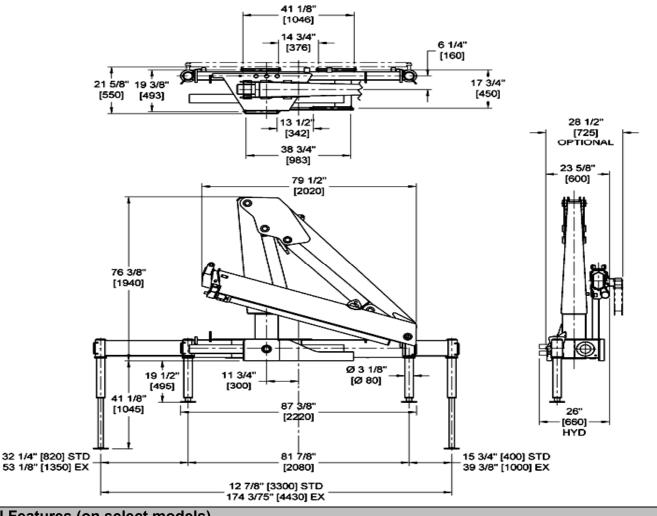
AC6-46 4 Hydraulic Extensions






4707 N. Mingo Road Tulsa, OK 74117 918-836-0463 www.autocrane.com

Geometric Configurations (Dimensions)



AC6-46 4 Hydraulic Extensions







4707 N. Mingo Road Tulsa, OK 74117 918-836-0463 www.autocrane.com