Specifications					
Number of Extensions	1-Hydraulic	2-Hydraulic	3-Hydraulic	4-Hydraulic	
Crane Rating*	58,600 ft-lb (8 tm)				
Max. Horizontal Reach	18' 1" (5.50 m)	23' 5" (7.15 m)	28' 9" (8.76 m)	34' 3" (10.45 m)	
Max Vertical Reach Hydraulic	27' 11" (8.50 m)	33' 6" (10.2 m)	38' 5" (11.7 m)	43' 8" (13.3 m)	
Max. Capacity	6,970 lb (3,160 kg)	6,790 lb (3,080 kg)	6,550 lb (2,970 kg)	6,350 lb (2,880 kg)	
Max Capacity @ Max Reach	3,130 lb (1,420 kg)	2,290 lb (1,040 kg)	1,727 lb (785 kg)	1,310 lb (595 kg)	
Crane Weight**	2,090 lb (950kg)	2,266 lb (1,030kg)	2,398 lb (1,090kg)	2,530 lb (1,150kg)	

\*Crane rating (ft-lb) is the rated load (lb) x the respective distance (ft) from centerline of rotation with all extensions retracted and the inner and outer booms in a horizontal position, per ANSI B30.22.

\*\*Crane weight does not include outrigger

Specifications					
Outrigger Foot Diameter	5.91" (150 mm)	Optimum Pump Capacity	5.28 gpm (20 L/min)		
Crane Storage Height	76.77" (1950 mm)	System Pressure	4,134 psi (285 bar)		
Mounting Space***	23.62" (600 mm)	Outrigger Extension Span	Outrigger Extension Span		
Rotational Torque	10,251 ft-lb (1390 daNm)	Standard (manual out,	10'10" (3.30 m)		
Rotation	400°	hydraulic down)	10 10 (3.30 11)		
Oil Reserve Capacity	9.25 gal (35L)	Weight	220 lb (100kg)		
***Allow an additional 10" between the cab and crane base for swing clearance.					

# Minimum Chassis SpecificationsGross Vehicle Weight Rating (GVWR)26448 lbResistance to Bending Moment (RBM)419,933 in-lb

#### Notes

A. Weight distribution calculations are required to determine final axle loading. The use of service bodies, diesel engines, or longer wheelbase, can increase the minimum chassis requirements. Please contact Auto Crane for details.

**B.** GAWR (Gross Axle Weight Rating) is the total weight of the vehicle including the (chassis, driveline, occupants, cargo, etc.) that is allowed by the manufacturer requirements, for the vehicle to go down the road safely. This is a critical factor in purchasing a truck for the crane application. All chassis and crane applications must be tested by engineering and the final assembler to ensure stability per ANSI B30.22.

### System Characteristics

#### **Rotation System**

Our Articulating Cranes utilize a rack and pinion rotation system which provides high torque for demanding applications. The column turns on bushings made of an advanced composite material for long service life. The rotation cylinders are protected by a load holding valve and flow controls to ensure safe and precise operation.

#### Cylinder Holding Valves

Flanged load holding valves on hydraulic cylinders provide smooth load control and load holding. In the event of a hose failure, they lock the cylinder in place to prevent uncontrolled crane movement or falling loads.

#### Hydraulic Overload System

Providing the Hydraulic Overload protection are main relief and port relief valves, as well as counterbalance valves.

#### Hydraulic System

The hydraulic system is open-center as standard. Included on the crane is a hydraulic oil reservoir, return line filter, high-pressure filter(1), and control valve with dual-side controls(2). An optional closed-center valve is available on request.

#### Exceptions

(1) Cranes with manual controls do not have high pressure filter

(2) Cranes with radio controls do not have dual-side controls

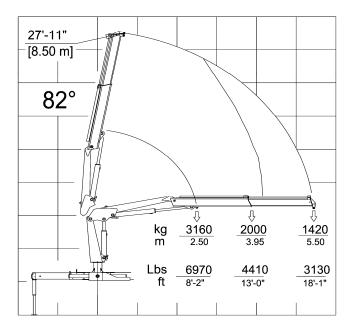


4707 N. Mingo Road Tulsa, OK 74117 918-836-0463 www.autocrane.com

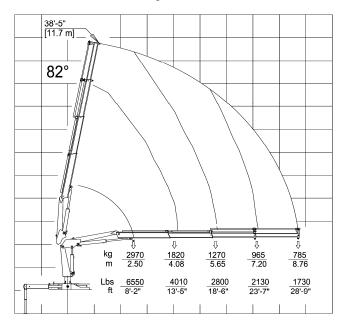
## **AC8-59 Articulating Crane**

## **Capacity Charts**

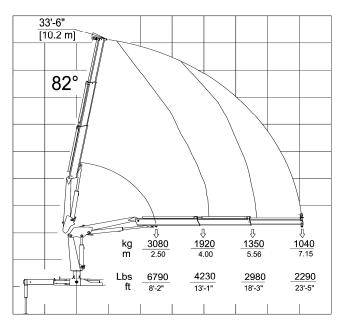
#### AC8-59 1 Hydraulic Extension



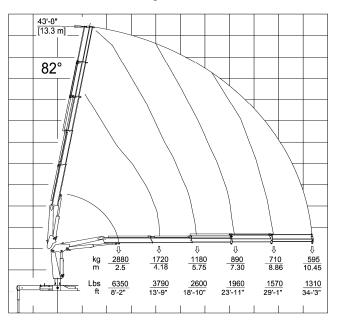
AC8-59 3 Hydraulic Extension



AC8-59 2 Hydraulic Extensions



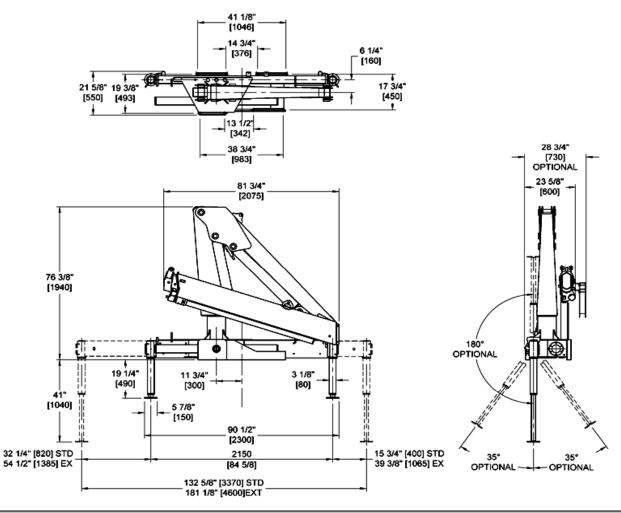
AC8-59 4 Hydraulic Extensions





4707 N. Mingo Road Tulsa, OK 74117 918-836-0463 www.autocrane.com

## **Geometric Configurations (Dimensions)**



#### AC8-59 4 Hydraulic Extensions

#### Special Features (on select models)





4707 N. Mingo Road Tulsa, OK 74117 918-836-0463 www.autocrane.com